ANALYSIS OF STUDENTS' QUALITY IN TRANSLATING ABSTRACT OF SCIENTIFIC WRITING

(A Descriptive Quantitative Study In Sixth Semester of English Education Study Program Academic Years 2017/2018 At IAIN Curup)

THESIS

This thesis is submitted to fulfill the requirement

for 'Sarjana' degree in English Language Education



By:

HAFIZH RAMADHANI YUNAS

NIM. 13552003

English Education Study Program Educational (*Tarbiyah*) Departement INSTITUTE STATE ISLAMIC COLLEGE (IAIN) CURUP 2018

FULL AGAMA ISLAM NEEDERI (EA(N) CERUPINS DE DE AGAMA DE AMINES ITUT AGAMA ISLAM NEGERI (IAIN) CURUP INSTITUT AGAMA ISLAM NEGERI (IAIN) CURU KEMENTERIAN AGAMA REPUBLIK INDONESIA ITUT AG 12.8 ITUT AG NECERI INSTITUT AGAMA ISLAM NEGERI 128 TULAG NEGERIJAIN FAKULTAS TARBIYAH PT ITUT AG NEGER Jln. Dr. AK Gani No. 01 Kotak Pos 108 Telp.(0732) 21010-21759 Fax 21010 1224 TUTAG Homepage: http://www.iaincurup.ac.id Email: admin@iaincurup.ac.id Kode Pos 39119 131 TUTAG IRINCURUP TUTA VECTREATING CURI ITUT AGAMA ISLAM NEGERI (IAIN) (APPROVAL ITUT AGAMA ISLAM NEGURI DAL RI (IAIN) CURI TEUT AGAMA ISLAM NEGT Nomor: 280 /In. 34/1/F.TAR/PP.00.9/02/2019 JERI (IAIN) CURI NEGERI (IAIN) CURI ITUT AGAMA ISLAM NEG ITUT AG. Name ST Hafizh Ramadhani Yunas NEGERI (IAIN) CERI NE AGAMA ISLAM 13552003 NIM NI. AMA ISLAM NEGERI (IAIN) CURL FTUT AG. Departement **English Study Program** TIT AN ANALYSIS OF STUDENTS' QUALITY IN TRANSLATING Title THT AG ABSTRACT OF SCIENTIFIC WRITING (A Descriptive Quantitative Study In Sixth Semester of English Education Study Program Academic Years 2017/2018 At IAIN Curup) URI THT AGAMA IST AN AST TUT AG Has been examined by examining board of the English Study Program of Institut Agama Islam RI TUT AG #Negeri (IAIN) Curup, on : LAIN) CURUP INSTITUT AGAMA ISLAM NEGERI (JAIN) CURU AGAMA ISLAM NEGERI (FAIN) CURI TUT AG Day/Date M . : Thursday January 24th 2019 AGAMA ISLAM NEGERI (IAIN) CURI TUT AG Time SLAM NE: 11.00 a.m - 12.30 p.m. TTUT AGAMA ISLAM NEGERI (IAIN) CURI ITUT AGAAT VISLAM NE: Room 1 Munagosah IAIN CURUPGAMA ISLAM NEGERI (IAIN) CURU TUT AGA TUT AG Has been received to fulfill a partical requirements for the degree of strata I in English Study RI TUT AG Program of Education Tarbiyah Faculty IAIN Curup th 2019 February Curup, TUT AGAMA ISLAM NEGERI (IAIN) (TIM PENGUJI 121 Secretary Head AGAMA ISLAM ЬĿ Eka Apriani, M. Pd Leffi Noviyenti, MPd NIP-19761106 200312 2,004 NIP-19900403 2015 03 2005 TIT Examiner I iner II TUT 111 TUT AGAMA ISLAM TUT AGAMA ISLAM NE TUT AGAMA ISL Jumatul Hidayah, M. Pd RI Sarwo Edy, M.Pd TUT AGAMA IS NIP. 19780224 200212 2 002 MH-160801008 1 122 TUT AGAMA ISLAM NOTE Dean TUT AGAMA ISLAM NI O CER TUT AGAMA ISLAM NEGERI ([[]] (IAIN) CUR TUT AGAMA ISLAM NEGERI (A .) QUAN AGAMA (IAIN) CUK TUT AGAMA ISLAM NEGERI gain contop GERI (IAIN) CUE TUT AGAMA ISLAM NEGER TARBI NEGERI (IAIN) CUE TUT AGAMA ISLAM NEGER Dr. H. Ifnaldi, M. Pd IA ISLAM NEGERI (IAIN) CUF NIP-19650627 200003 1 002 A ISLAM NEGERI (IAIN) CUI TUT AGAMA ISLAM NEGERI (IAIN) TUT AGAMA ISLAM NEGERI (IAIN) CURUP INSTITUT AGAMA ISLAM NEGERI (IAIN) CUI LUT AGAMA ISI AM NEGEDI HAINUZ

: Pengajuan Skripsi Kepada Yth Bapak Ketua Jurusan Tarbiyah IAIN Curup Di – Curup

Assalamu`alaikum wr.wb

Hal

Setelah mengadakan pemeriksaan dan perbaikan seperlunya maka kami berpendapat skripsi atas nama Hafizh Ramadhani Yunas, 13552003 Mahasiswa IAIN Curup Prodi Pendidikan Bahasa Inggris, yang berjudul "Analysis Of Students' Translation Quality In Abstract" Sudah dapat diajukan dalam sidang munaqasah Institut Agama Islam Negeri (IAIN) Curup.

Demikian permohonan ini kami ajukan, agar dapat diterima terlebih dahulu diucapkan terima kasih

Wasaalam mu`alaikum, wr.wb

Advisor effi Noviyenti, M. NIP. 19761106 200312 2 004

Curup,

2018

Co-Advisor

Eka Apriani, M. Pd NIP. 19900403 2015 03 2005

STATEMENT OF OWNERSHIP

The writer who sign below:

Name	:	Hafizh Ramadhani Yunas
NIM	:	13552003
Fakultas	:	Tarbiyah ilmu dan Keguruan
Prodi	:	TBI (Tadris Bahasa Inggris)

State the thesis under the title "Analysis Of Students' Translation Quality In Abstract". This statement is made truly, if in the next day there any mistake the writer ready to accept the punishment or the other criticism from IAIN suitable with its regulation.

2018 Curup, Researcher Hafizh Ramadhani Yunas NIM. 13552003

<u>Motto</u>

"Don't have any motto? Just looked for someone else"

"Sometimes you have to be lazy, Lazy to be Poor"

"Make your own references, there are so many ways to be success"

Dedication

This thesis is dedicated to "My Heroes". They are My Parents, "Ibuk" (Yusra Weni) and "Ayah" (Nasril Yani). Your Patience makes me stronger than before, Your Words makes me keep spirit, Your Heart makes me say "I Love You"

This thesis will be such an endless work without the favor of my great advisors, Mam Leffy Noviyenty, M.Pd. and Mam Eka Apriani, M.Pd. Thank you so much for all your times and always support me.

> In particular, special thanks to: My brother, Sapta Hadi Yunas Thanks for your references of Refreshing

And my Sweet Little Sister, Aisya Astri Yunas Thanks to be a part of this Family, You makes me feel complete

My Beloved Partner, Fatrika Deep from my heart, Thanks for Six years of supporting me. Thanks to be a part of my life, and hope you always been in my side

My ever best friend, BuAS Squad Imam Moeslim, Pardianto Gunzalest, Irawan Iteng Rasja, Dadang Iskandar Thanks for not leaving me while I'm down. You guys always be my "unforgotable friends"

Thanks for my Greatest Class, SOMPLAKER"S 13 Desi Wulandari, Nur Musiani, Liza Novita Sari, Apriadi, Yeki Susanteri, Venny Winda Pranita, Noni Afriani & Rizki Oktamalia

> "HeisenbergLab" Subscrew Arif Guna Wibawa, Meylisa & Rori Nesty Putri

All my fellows in English Tadris Study Program of IAIN Curup. Thank you for everything.

And one thing that I will never forget is all lecturers IAIN Curup who never end give me so many lessons for my hand-grip in the future.

PREFACE

All praises be to Allah SWT that the researcher had finally finished writing his thesis entitled by "Analysis of Students' Quality in Translating Abstract of Scientific Writing (A Descriptive Quantitative Study In Sixth Semester Of English Education Study Program Academic Years 2017/2018 At Iain Curup)". This thesis submitted as a part of the completion for undergraduate degree of Strata 1 (S1) in English *Tadris* Study Program of State College for Islamic Studies (IAIN) Curup. The researcher realized that this thesis is far from being perfect, therefore he really appreciates any suggestions and critics for being better in the future.

Last but not least, the researcher hopes that this thesis will be useful to those who are interested in this field of study.

Curup, February 2019 Writer,

Hafizh Ramadhani Yunas NIM: 13552003

ACKNOWLEDGEMENT

بِسْمِ ٱللهِ ٱلرَّحْمَٰنِ ٱلرَّحِيم

All praises be to Allah SWT who has given His mercy and blessing to the researcher, so the researcher could be able to finish this thesis entitled, "ANALYSIS OF STUDENTS' QUALITY IN TRANSLATING ABSTRACT OF SCIENTIFIC WRITING (A Descriptive Quantitative Study In Sixth Semester of English Education Study Program Academic Years 2017/2018 At IAIN Curup)". Praying and greeting to Prophet Muhammad SAW and all of his family and buddy who has brought us from ignorance into intelligence as we all feel in this moment.

In conducting this thesis, the researcher received valuable contribution, guidance, assistance, support and motivation from others. In this chance, the writer would like to express his deepest appreciation to:

- 1. Mr. Dr. Rahmad Hidayat, M.Ag, M.Pd, as the head of IAIN Curup,
- 2. Mr. Drs. Beni Azwar, M.Pd, Kons, as the head of Education (*Tarbiyah*) Department,
- 3. Mr. Sakut Anshori, S.Pd.I, M.Hum., as the head of English *Tadris* Study Program of IAIN Curup,
- 4. Mr. Sakut Anshori, S. Pd.I, M. Hum, as my academic advisor,
- 5. Mrs. Leffy Noviyenti M.Pd, as my advisor,
- 6. Mrs. Eka Apriani, M.Pd, as my co-advisor,

- 7. My examiners, Mrs. Jumatul Hidayah, M.Pd and Mr. Sarwo Edi, M.Pd, who had given a great chance for me in the thesis examination,
- 8. My lecturers, who have taught me many things,
- My honest and deepest thanks go to my parents, Mr. Nasril Yani & Mrs. Yusra Weni, my brother; Sapta Hadi Yunas, and also my little sister; Aisya Astri Yunas.
- My best friends in English *Tadris* Study Program who always stay and support me,
- 11. Everyone who I have, that I cannot write the name, I remember every single thing we have.

Finally, the writer needs constructive suggestions for being perfect in the future. Hopefully, the result of this research can give beneficial contribution to the development of education. For acknowledgment above, and those are not mentioned, may Allah SWT give them the best reward.

> Curup, February 2019 Writer,

Hafizh Ramadhani Yunas NIM: 13552003

ABSTRACT

Hafizh Ramadhani Yunas, 2018, "An Analysis of Students' Quality in Translating Abstractof Scientific Writing (A Descriptive Quantitative Study In Sixth Semester of English Education Study Program Academic Years 2017/2018 At IAIN Curup)

Advisor: Leffi Noviyenty, M.PdCo-Advisor: Eka Apriani, M.Pd

This research focuses on Students' Translation Quality in term of Accuracy, Readability and Acceptability. The researcher chose descriptive quantitative study as the kind of the research and presented the results in quantitative way. The subject of this research was students in sixth semester of English Education Study Program at IAIN Curup. The participant was chosen by the researcher because of several considerations; first, the participants have been learned about translation which is translation I (English – Indonesian), second: they were they also are familiar with scientific writing as a learning material. In collecting the data, the researcher used Test. The instruments were table of assessing, to help the researcher collecting the complete data of students' translation quality. For keeping the validation of the data, the researcher used 2 Raters. The result, According to the analysis in term of accuracy, Students were in high quality translation as overall result was 80.23%, student that their translation products accurate were 25 persons. 6 students were less accurate and 2 students were inaccurate. Based on to the analysis of the readability aspect, 23 students were readable, 9 students were less readable while the students that were categorized as unreadable were 1 student. Based on to the analysis of the acceptability aspect, 21 students were acceptable, 11 students were less acceptable while the student that were categorized as unacceptable data were 1 students

LIST OF CONTENT

TITLE PAGE	•
APPROVAL	
PENGAJUAN SKRIPSI	ii
STATEMENT OF OWNERSHIP	iii
MOTTO AND DEDICATION	iv
PREPAFE	vi
ACKNOWLEDGEMENT	vii
ABSTRACT	ix
LIST OF CONTENT	х
LIST OF TABLE	xii
LIST OF APPENDIX	xiii

CHAPTER I - INTRODUCTION

1.1. Background of the Research	1
1.2. Question of the Research	5
1.3. Objectives of the Research	5
1.4. Limitation of the Research	6
1.5. The Significance of the Research	6
1.6. The Definition of Key Terms	7
1.7. The Thesis Organization	8

CHAPTER II - LITERATURE REVIEW

2.2. Translation Process112.3. Translation Quality132.4. Assessment of Translation Quality142.5. Abstract20	2.1. Definition of Translation	10
2.4. Assessment of Translation Quality 14	2.2. Translation Process	11
	2.3. Translation Quality	13
2.5. Abstract	2.4. Assessment of Translation Quality	14
	2.5. Abstract	20

2.6. Previous Related Study	
-----------------------------	--

CHAPTER III - METHODOLOGY OF THE RESEARCH

3.1. Kind of the Research	28
3.2. Subject of the Research	29
3.3. Technique of Collecting Data	30
3.4. Research Instrument	33
3.5. The Technique of Data Analysis	34

CHAPTER IV - FINDING AND DISCUSSION

4.1. Finding	39
4.2. Discussion	48

CHAPTER V - CONCLUSION AND SUGGESTION

5.1. Conclusion	51
5.2. Suggestion	52
REFERENCES	54

LIST OF TABLES

Table 1. Scale and definition Accuracy rating instrument	14
Table 2. Scale, Indicator, and Summary Accuracy Rating	15
Table 3. Scale and Indicators Readability Rating Instrument	16
Table 4. Scale, definition and summary Readability Rating Instrument	17
Table 5. Scale Indicator of Acceptability Rating Instrument	18
Table 6. Scale and Indicator of Acceptability Rating Instrument	19
Table 7. Population	29
Table 8. Data of 33 students translation Quality in term of Accuracy	40
Table 9. Data of 33 students translation Quality in term of Readability	43
Table 10. Data of 33 students translation Quality in term of Acceptability	46
Table 11. Data result of students' Translation Quality in term of Accuracy	48
Table 12. Data result of students' Translation Quality in term of Readability	49
Table 13. Data result of students' Translation Quality in term of Acceptability	50

LIST OF APPENDIXES

Appendix I. Raters' Statement Appendix II. Table of Assessing of Translation Product Appendix III. Photo Documentation of Giving test

CHAPTER I INTRODUCTION

1.1. Background of the Research

One of important activities in improving the students' ability in English can be practiced by many kinds. One of them is translation. By translation, students are able to render many words in English by some expression but the most important is we can get the focus meaning of those words. As stated by Newmark, translation is rendering the meaning of the text into another language in the way that the author intended the text.¹ So, from that statement, at least students try to learn how the students ability in translating a meaning sentence into other language.

Translation is not only about how the make a rendering words or sentence into other language but also about the quality. Every student that wants to learn how to make the good translation is they have to know what the quality translation is first. The translation quality means that the translation products are natural and have some point of view of an equivalent. It relates to Eugene and Charles statement that translation consist in reproducing in the receptor language the closest meaning natural equivalent of the source language message.² So, we can conclude that translation quality is translation product which has closest

1 2

Peter Newmark, A text book of translation, (Longman, London: 1998). Pg.5

Eugene & Charles, The Theory and Practice of Translation. 1982, Pg.12

natural equivalent in term of accuracy, readability and acceptability from source language to the target language.

We need to know how the quality of translation can be applied in translation product. For getting know the quality, we can use scale to assess the translation product. According to Martinez Melis and Hurtado Albir, scale is obviously keys in translation assessment instrument when it is the product that is to be assessed.³ So, by using assessment in translation the students will know how far their quality in translating the product. One of the instruments that can use for knowing the quality is by abstract.

Abstract is one of academic writing that can support for students' assessment in improving the translation ability, because the quality of words or sentence structure is include standard of academic writing. Beside the width of the paragraph is also enough for practice the assessment. As what Susan Gilbert said that 'Abstract is a short informative or descriptive y of a longer report.⁴ It is a condensed version of an original work: a book, journal article, technical report, patent, or sometimes a speech or an interview'. So, by practice using abstract at least students have filled some requisite toward translation activity.

Abstract also media that used to improve students' getting information for knowledge because of abstract has big line information inside. In scientific

³ Martinez Melis, N & Hurtado Albir, A. *Assessment in Translation Studies: Research Needs*, Pg.284

⁴ Susan Gilbert, *How to Write an Abstract* on Science Digest Journal, (Published on May 1985, Publication Manual of the American Psychological Association)

writing, there are so many languages that used to share the information. Simple example is if the writer was Japanese, the scientific writing has a big chance was in Japanese language. But in abstract, there are two domain languages that used to be which is mother language and English version. So student has to translate it first to get the information, don't need to translated for all scientific writing, but student may translates the abstract first for the big line information. In this term, Translation subject is very useful, besides the student get the information that they need, on the other side, the student also get improve their ability in translation.

In general, using abstract must fulfill some criteria that usually have been exist in abstract product. The structure of abstract that must be written as the result of research consists of 3 (three) major parts: opening, body, and closing. 1) Opening, tells about a brief explanation about the topics or title and the reason for choosing it and conducting the research; 2) Body is the main activity or all activities that the researcher has done that covers all important things conducted during the research, the kind or identity of research, the statement of the problems, the objective / aims, and methodology supported by some theories; and 3) Closing, is the final result of research, conclusion, and its implications, and suggestion if necessary.

But in choosing abstract, the students hoped understand what the good kind of the abstract products that will be used as a translation assessment. Many kind of abstracts from some products translation can be used as the media for assessment, such as a book, journal article, technical report, patent, or sometimes a speech or an interview'. One of the best products that can be used is from Asian TEFL. Why does choose Asian TEFL? Because it is believed have good criteria. It has published for International need article. In fact, to publish the article to Asian TEFL is hard enough because the article must be accurate, appropriate, and there is no mistake inside. So, there will no guiltiness in this abstract. Beside, even Asian TEFL write in mother language but it will always write in English and it will not incorrect in choosing English words in the product. So, abstract from Asian TEFL will be good choice to be product for assessing the translation product.

In many universities, learning translation usually use abstract as the product that will be learned by students. To know the ability of the students in translating the product, Asian TEFL is one of the best because fulfill the good requisite. In fact, the Asian TEFL must be made in two languages these are mother language and English. It must be there is no guiltiness of the product of this abstract. Based on explanation above, it means that abstract of Asian TEFL is the best way to students in assessing in knowing the students translation quality.

In IAIN Curup, especially in 6th semester, students study translation from English into Indonesian.⁵ Usually they use some journals as their task in making a translation product. By using abstract from Asian TEFL that has good quality like the researcher explained above, it has a right way as an assessment for doing the

5

English Study Program, Interview with Mr. Sakut Ansori, M. Hum, October 2017.

translation quality of the students. That is why in this thesis, the researcher believes that by using abstract as translation assessing, it will help the students' translation quality of Asian TEFL that has known as one of the best journal article of translation product.

From the phenomenon above, the researcher conducts a research by doing analyzing about **The Student's Quality in Translating Abstract of Scientific Writing**. In this research, the researcher uses data that will be analyzed as student's translation quality.

1.2. Question of The Research

Based on the background above, the problem to be studied is formulated as follows:

- How is Accuracy of student's Translation quality in Scientific Writing Abstract of 6th semester IAIN Curup.
- How is Readability of student's Translation quality in Scientific Writing Abstract of 6th semester IAIN Curup.
- How is Acceptability of student's Translation quality in Scientific Writing Abstract of 6th semester IAIN Curup.

1.3. Objective of The Research

This research has some objectives that will be analyzed by researcher as follows:

 To observe how is Accuracy of student's Translation quality in Scientific Writing Abstract of 6th semester IAIN Curup.

- To observe how is Readability of student's Translation quality in Scientific Writing Abstract of 6th semester IAIN Curup.
- To observe how is Acceptability of student's Translation quality in Scientific Writing Abstract of 6th semester IAIN Curup.

1.4. Limitation of the Research

This research focuses on analyzing the quality of the translation in terms of Accuracy, Readability, and Acceptability in translating Academic Writing which is the abstract translation product. Students as the subject of the research are English Education Study Programme at sixth semester academic year 2017/2018. Academic writing used is an Abstract of international research. The researcher uses abstract as a test on doing assessment of student's translation quality.

1.5. Significance of the Research

Theoretically, understand about translation quality is important, especially for teachers, because to assess the translation quality is not about perspective by its teacher but also adding objective assessing should be more accurate in assessing student's translation quality.

For the readers and the learners or students understand about assessing translation quality can help them in translation subject. Because, translation is not only the readability but of course there are accuracy and acceptability inside. Respectfully, for the lecturers, if they understand more about student's translation quality, they should know more about fatal mistakes that student did in translating academic writing or perhaps all about translation.

1.6. Definition of Key Term

1. Translation

Translation is the replacement of a representation of a text in one language by a representation of an equivalent text in second language.⁶

- a. Translation Accuracy means the meaning of the word, phrase, clause, and sentence from source language is accurately or not accurate transferred to the Target Language.
- b. Translation Acceptability is that the Phrase, clause, word and sentence can be understood or not understand by the reader easily.
- c. Translation Readability means if the translation product fells natural, technical term used is familiar or not to the reader commonly; phrase, clause, word and sentence are used in accordance with the rules of Indonesian.

⁶ Roger T. Bell, *Translation and Translating : Theory and Practice*, (Longman: London and Newyork, 1933), Pg. 6.

Translation Studies is one of Subject that learned by students in Sixth and seventh semester At IAIN curup. In this research, the researcher is collecting the data from the sixth semester student's translation product.

2. Abstract

In this research, Abstract that use is abstract from ASIAN TEFL Journal. Abstract is a brief overview of the key points of an <u>article</u>, <u>report</u>, or <u>proposal</u>.

"Positioned at the head of a paper, the abstract is usually "the first thing that individuals read and, as such, decide whether to continue reading. It is also what is most accessed by search engines and researchers conducting their own <u>literature reviews</u>"⁷

Abstract has a complete structure in general writing. That's why the researcher uses abstract as the test to conduct translation product of the students.

1.7. Organization of the Thesis

Chapter I is introduction to the research it tells about background of the research, problem of the research, objective of the research, limitation of the research, significance of the research, Definition of Key Term and Organization of the thesis.

⁷

Dan W. Butin, The Education Dissertation, Corwin, California : 2010, Pg. 128

Chapter II, the researcher expresses about related theories. The related theories include about Definition of Translation, assessment of Translation Quality and also About Abstract.

Chapter III tells about methodology of the research which presents the kind of the research, data of the research, instrument of the research, technique of collecting data, technique of analysis data.

CHAPTER II LITERATURE REVIEW

2.1. Definition of Translation

It represents the perspective and attitude to translation theory, which is the basis and starting point of relative translation studies, so deep understanding to definition will deepen the recognition to the theory. According to Peter Newmark in A text Book of translation, "Translation is rendering the meaning of a text into another text language in the way that the author intended the text".⁸ Based on Oxford Advanced Learner's Dictionary, Translation is the process of changing that is written or spoken into another language.⁹ Moreover, translation is the replacement of textual material in Source Language (SL) by equivalent textual material in Target Language (TL).¹⁰ The authors continue and make the problem of Equivalence very plain: "Text in different languages can be equivalent in different degrees (fully or partially equivalent), in respect of different levels of presentation (equivalent in respect of context, of semantic, of grammar, of lexis, etc.) and at different ranks (word-for-word, phrase-for-phrase, sentence-for-sentence).¹¹ Moreover, Lawrence Venuty states that, Translation is

⁸ Peter Newmark, *A text book of translatio*, (Longman, London: 1998), Pg.5

Oxford Advanced Learner's Dictionary 7th edition, (New York: Oxford University Press, 2005)
 Ibid..

¹⁰ I. ¹¹ F.

Roger T. Bell, Translation and Translating: theory and practice, (Longman, London: 1991), Pg.6

not only the intellectual, creative process by which a text written in a given language is transferred into another.¹²

Based on the definitions above, translation basically is process of replacing textual material of SL into TL by the natural closest equivalent meaning. Translation is concerned with textual material. It means that the object that translated is written form of SLT. The aim of translation is finding the equivalent meaning from source language expression in the target language. In other words, translation is not as simple as it seems. It is not only a process of finding equivalence from one language to another using dictionary but also a process of adapting the style and the culture without changing the meaning. The content should be transferred from SL to TL accurately, thus the readers can easily understand the message, which is in context to be the same as when the original readers understand the SL text.

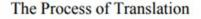
2.2. Translation Process

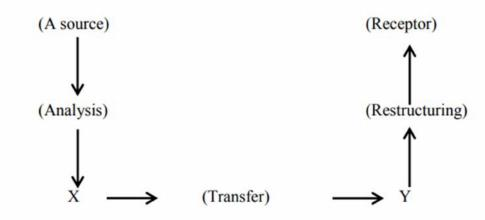
Translation process is an activity of a translator when doing translation. In this case, Nida has three steps of translation process that can be used by the translator: 1). Analysis, 2). Transferring, 3). Restructuring. In the first step, the translator''s activities are reading the source language text, understanding the meaning of each word, phrase, or sentence, finding the message of the text, finding foreign words and giving sign for difficult words or sentence. The second step deals with the activities of translator are finding equivalents and translating

12

Ibid,Pg.46

the text. The third step is checking process by reading, naturalizing and rewriting the revision. It has to do with the restructuring of the translation to ensure that an accurate, acceptable, and readable translation has been produced. The scheme can be seen as follows:





Source: Process of Translation (Nida, 1975:80)

The process of analysis is relatively complex, for they involve at least three different sets of features: the grammatical relationships between constituent parts, the referential meanings of the semantic units, and the connotative values of the grammatical structures and the semantic units.¹³

a) Analysis. In this case, the translator should understand the message and the meaning of the SL text based on the context, to decide the right word

 ¹³ E. A. Nida. Language and structure and translation. (California: Stanford University Press : 1975). Pg. 80

in translating. Therefore, the translator must have the knowledge of the SL and TL culturally and linguistically.

- b) Transfer. A translator translates the analyzed meaning of the original language into the target language.
- c) Restructuring. A translator checks the transferred text or message in the target language. Therefore, it will sound natural and readable for the target reader.

2.3. Translation Quality

Translation has always been connected with the notion of quality. There has been a more discussed issue in the field of translation studies than the definition of translation quality. The perception of what is "good" is highly subjective and depends on a number of various factors. For that reason it is virtually impossible to devise a universal set of criteria to measure translation quality objectively.¹⁴ There is no universal set of criteria to evaluate what we consider "good" or "poor" translation. House states that evaluating the quality of a translation presupposes the theory of translation. The different concepts of translational quality, and different ways of assessing it preceded by the different views of translation itself.¹⁵

¹⁴ L. Nerudova, *Quality of translation: approaches and a field survey*, (Thesis. Czech Republic: Masaryk University : 2012). Pg. 7

J. House, Translation quality assessment: a model revisited, (Tubingen: Narr. 1997). Pg. 1

2.4. Assessment of Translation Quality

In this research, translation quality assessment instrument are use among other things to the accuracy rating instrument that have been modified by the researcher to access the level of accuracy. Then to assess acceptance subtitles, the researcher modifies the assessment criteria initiated by Nababan and readability rating instrumental so been modified to measure the level of translation, in his research entitled "Translation processes, Practices, and Products of professional Indonesian translators", Nababan, uses two instruments to access the quality of translation.

Martinez Melis and Hurtado Albir state, "Scale is obviously key in translation assessment instrument (when it is the product that is to be assessed".¹⁶ All three instruments measuring the quality of translation is using a scale that has been determined by researchers.

2.2.1. Accuracy Rating Instrument

The instrument used to measure the level of accuracy in this research refers to the accuracy of the rating instrument that is adapted Nagao, Tsuji an Nakamura (in Nababan) based on scale of 1 to 4 with explanation as shown below.

Table 1. Scale and definition Accuracy rating instrument.¹⁷

 ¹⁶ Martinez Melis, N & Hurtado Albir, A. Assessment in Translation Studies: Research Needs,
 Pg.284
 ¹⁷ Ibid. Nababan, 2004. Pg.61

Scale	Definition
1	The content of the source sentence is accurately conveyed into the target sentence. The translated sentence is clear to the elevator and no rewriting is needed.
2	The content of the source sentence is accurately conveyed to the target sentence. The translated sentence can be early understood by the evaluator, but some rewritings and some changes in word order are needed.
3	The content of the source sentence is not accurately conveyed to the target sentence. There are some problem with the choice of lexical items and with the relationships between phrase, clause and sentence elements.
4	The source sentence is not translated at all into the target sentence. It is omitted or deleted.

Furthermore, Nababan has Modified Based on the criteria of Accuracy Rating Instrument. This assessment uses a scale of 1 to 3 with following the criteria.

Scale	Indicator	Summary
3	The meaning of the word, phrase, clause, and sentence from source language is accurately transferred to the	Accurate
	Target Language.	
2	Most of the meaning of the word, phrase, clause, and sentence from source language is accurately	Less
	transferred to the Target Language. However, there is a double meaning (ambiguous) or deleted some meaning,	Accurate

 Table 2. Scale, Indicator, and Summary Accuracy Rating

 Instrument.¹⁸

¹⁸

Nababan, dkk. Pengembangan Model Penelitian Kualitas Terjemahan, 2012. Pg.51

	which disrupts the integrity of the	
	message.	
1	The meaning of the word, phrase,	
	clause, and sentence from source	Not Accurate
	language is not accurately transferred	
	to the Target Language.	

According to some theories that were elaborated above, accuracy acts as the main role in equivalency of meaning. An accurate translated text transfers the same idea as the original. Terminology, mistranslation, omission, addition are some issues related to the accuracy of translation. If the translated text delivered different ideas than the original text, the text would be considered as less or not accurate.

2.2.2. Readability Rating Instrument

This instrument measures the level of translation ftext readability and contains two types of questions: closed questions and open questions.Closed questions related to translation of text readability levels based on a scale of 1 to 4 below.

Table 3. Scale and Indicators Readability Rating Instrument.¹⁹

	Readability Level			
Paragraph	1 Very Easy	2 Easy	3 Difficult	4 Very Difficult
Ι				
II				

19

III		
IV		
V		
VI		

Based on readability assessment model Nababan modified into 1

to 3 scale with accompanying indicators as contained in following table.

motiumont			
Scale	Definition	Summary	
3	Phrase, clause, word and sentence can be understood by the reader easily.	Read	
2	Commonly, the translation can be understood by the reader, But there are certain parts that should be read more than once to understand the translation.	Less Read	
1	Translation is difficult to understand by the reader.	Not Read	

Table 4. Scale, definition and summary Readability Rating Instrument.²⁰

Based on the explanation above, readability assumed to measure how far the readers were able to understand the sentences in the surface level. The need of repetition in reading indicates that the text considered as less or unreadable.

Ibid, Nababan, dkk. 2012, Pg.52

2.2.3. Acceptability Rating instrument

It is used to measure the level of acceptability Rating Instrument modification that refers to the criteria according to Machali that divides translation into several Categories, namely:

Scale	Indicators	Summary
1	Delivery off air, almost does not fell like a translation, no spelling mistakes, no errors/deviations grammatical errors and no use of the term.	Almost Perfect
2	No distortion of meaning, there is no literal is stiff, no error term use, there are one or two grammatical/spelling error.	
3	No distortion of meaning, there is a literal translation of a rigid, but relatively no more than 15% of the text so it does not fell like a translation, idioms and grammatical errors are relatively not more than 15% of the text, there are one or two uses of the term that are not common standard, there are one or two errors of grammar/spelling.	Good
4	Felt as translation, there are some literal translation stiff, but comparatively not more than 25%, there are some idiomatic/grammar errors, but relatively not more than 25% of the text, there are one or two uses of the term which is not a common standard and/or less clear.	Enough
5	Felt as translation, literal translation many rigid (relative more than 25% of the whole text), meaning distortion and error use of the term is more than 25% of the entire text.	Bad

Table 5. Scale Indicator of Acceptability Rating Instrument.²¹

21

Machali, Rochayah. Pedoman Bagi Penerjemah. (Jakarta: PT Grasindo. 2000), Pg.119.

Then, Nababan modifies the Acceptability Rating Instrument based on rating above using a scale of 1 to 3. For more details, it can be seen as the following table.

Scale	Indicators	Summary
3	Translation fells natural, technical term used is familiar to the reader commonly; phrase, clause, word and sentence are used in accordance with the rules of Indonesian.	Acceptable
2	Commonly, the translation has been fell natural, but there are some problems in using technical term or grammatical error.	Less Acceptable
1	Translation is not felt natural, technical term used is not familiar to the reader commonly; Phrase, clause, word and sentence are not used in accordance with the rules of Indonesian.	Unacceptable

Table 6. Scale and Indicator of Acceptability Rating Instrument.²²

Based on the explanation above, it can be assumed that acceptability used to see the translation result at the level of naturalness and the relevancy in the target language. The translator is required to use the flexible grammatical and 20 diction to gain the acceptable translation. The readers would not know whether the text is translated text or an original text if the text is considered as acceptable. Weird words and

Op.Cit. Pg. 53

22

sentence sounded foreign would be considered as less or unacceptable translation.

2.5. Abstract

2.3.1. The Meaning of Abstract

Accodrding to Butin (2010); 'Abstract is positioned at the head of a paper, the abstract is usually "the first thing that individuals read and, as such, decide whether to continue reading. It is also what is most accessed by search engines and researchers conducting their own <u>literature reviews</u>"²³. Meanwhile in Webster's Desk Dictionary of the English Language, it is said that 'Abstract' is a summary of a statement, etc'.²⁴ Based on these two definitions it can be assumed that abstract especially related to the result of research, and other scientific article of writing for a journal is a kind of short or very brief of condensed text of final report that represents all activities that the writer or researcher has done which is limited between 250 up to 500 words or written within two pages at the most or less.

Besides the result of research, there are some other writings that can be condensed into an abstract text, such as books, and articles in a journal. As what Susan Gilbert (1985: 1) said that 'Abstract is a short informative or descriptive y

²³ Dan W. Butin, *The Education Dissertation*, (California : Corwin, 2010), Pg. 128

²⁴ Webster, *Websters Desk Dictionary of the English Language*, (New York: Random House, Inc., 1983)

of a longer report. It is a condensed version of an original work: a book, journal article, technical report, patent, or sometimes a speech or an interview'. ²⁵

Furthermore, Judith Kilborn (1998: 1) wrote one article in Literacy Education Online (LEO: 1) concerning with this definition. It was stated that an abstract was a condensed version of a longer piece of writing that highlighted the major points covered, concisely described the content and scope of the writing, and reviews the writing's contents in abbreviated form.²⁶

However, among those several definitions and explanation stated above, it seems that the closest idea related to abstract text as a result of a study is the definition stated by Judith Kilborn.

2.3.2. The Structure of Abstract

In general, the structure of abstract that must be written as the result of research consists of 3 (three) major parts: opening, body, and closing. 1) Opening, tells about a brief explanation about the topics or title and the reason for choosing it and conducting the research; 2) Body is the main activity or all activities that the researcher has done that covers all importatant things conducted during the research, the kind or identity of research, the statement of the problems, the objective / aims, and methodology supported by some theories;

²⁵ Susan Gilbert, *How to Write an Abstract* on Science Digest Journal, (Published on May 1985, Publication Manual of the American Psychological Association)

²⁶ Judith Kilborn, *Writing Abstracts*, (LEO: Literacy Education Online. St. Cloud State University, St. Cloud: Minnesota, 1998). [Online] Available: <u>http://leo.stcloudstate.edu/bizwrite/abstracts.htm</u>

and 3) Closing, is the final result of research, dconclusion, and its implications, and suggestion if necessary.

Meanwhile, Koopman (1997: 1) said that the structure of abstract must cover 5 (five) aspects: motivation / introduction, objective / goal / aim, approach / methodology, results, and conclusion. 1) Motivation or introduction means the reason for choosing the topics and conducting the research; 2) Objective or Goal. Usually this part is stated in the form of statement of the problems that will become the focuss of discussion. In this section, the objective of research and its hypothesis as the main base of theory are also stated; 3) Approach is methodology which is used to analyze the data so that the result of research can fulfill as what it is expected; 4) Result is an answer or the result of the research finding according to the statement of the problems; and 5) Conclusion is a statement that infers or concludes the result of discussion and findings and its implications of the answers stated in the statement of the problems.²⁷

Moreover, the similar opinion was also stated by Owen D Williamson (2007 : 3). He said that to make a good or perfect text, besides those five aspects, abstract. Should be accomplished with coherence of text. 'Abstract should

²⁷ Philip Koopman, *How to Write an Abstract*. (Carnegie Mellon University, 1997). [Online] Available: <u>http://www.ece.cmu.edu/_koopman/essays/abstract.html</u>

consist of 1) introduction, 2) aims, 3) methods, 4) results / discussion, 5) conclusions, 6) coherence'.²⁸

Among those several requirements of the structure of abstract writing, it seems that Williamson's is the most complete. Due to the fact that one text should consist of one or more than one paragraphs, each paragraph should cohere one another, and each paragraph that consists of several sentences, each sentence should cohere one another to make it unity. One text is considered to be coherence if there is some appropriate connecting word between one sentence and another, or between one paragraph and another. The word that connects one sentence and another, one paragraph and another is called 'lexical or grammatical cohesion'. Therefore, to obtain a good coherence of text, the most appropriate lexical or grammatical cohesion. Joan Cutting (2002:13) said that the coherence of text is determined by the choice of words or lexical equivalence and grammatical equivalence.²⁹ This means that one text is considered whether its coherence of text is good or not is determined by those two aspects of language, the most appropriate words and grammatical structures used in the text. The same idea about the importance of coherence of one text was also stated by Reiss and Vermer in Jeremy Munday (2000 : 79).³⁰

Owen D Williamson, *How to Write a Better Abstract*. (Sydney: Spine Society of Australia, 2007)
 Joan Cutting, *Pragmatics and Discourse:* A Course book for Students. (London and New York: Routledge; Taylor & Francis Group, 2002).Pg.13

³⁰ Jeremy Munday, *Introducing Translation Studies:* Theories and Applications. (London : Routledge, Taylor and Francis Group, 2000). Pg. 79

2.6. Previous Related Study

Related on this research, Zahra Dehbandi³¹ in his research entitled "The Difference in Translation Quality of Undergraduate Translation Students and Experienced Translators in Narrative Text" conclude that in this part, summary of the procedures and results are expressed. This study sought to find the difference in translation quality of undergraduate translation students and experienced translators. 15 experienced translators from three different translation institutions and 15 undergraduate students of Payam Noor University were selected. The translators translated two literary texts in one session but the students translated two texts in two separate sessions. Three raters evaluated participants' performance on the basis of quality assessment model. And finally by analyzing data, the difference in translation quality of two groups was illustrated. In this study, two sets of scores were compared to found the difference of two groups. The scores of the undergraduate students were compared with the scores of the experienced translators to found the difference of their translation performances. Based on data analysis that was done in previous section, the null hypothesis was rejected, which meant that there was a significant difference in translation quality of the experienced translators and undergraduate students. In other words, the experienced translators performed

³¹ Zahra Dehbandi, *The Difference in Translation Quality of Undergraduate Translation Students and Experienced Translators in Narrative Text*, (Journal of Language Sciences & Linguistics. Vol., 1 (1), 12-15, 2013)

better than the undergraduate students. According to data analysis, the sig value of the mean score was 0.000 which was lower than 0.05. And this sig value proved the difference between experienced translators and undergraduate students in their translation performance.

Moreover, Ambhita Dhyaningrum³² in her research entitled "An Analysis of Translation Technique and Translation Quality Sentences that Consist of Satire Expression in Novel Entitled *The 100-Year-Old Man Who Climbed Out Of The Window And Dissapeared*" Stated that The most frequent translation techniques give positive contribution to the whole of translation quality. From the assessment of three aspects of quality, it can be concluded that the translator is capable enough to apply the translation techniques. There is positive impact of the techniques applied and the total quality of translation.

Muhammad Awaluddin Kamil³³, in his research entitled "AN ANALYSIS OF ENGLISH-INDONESIAN Translation Quality on Twitter Web Pages" stated that there are 170 phrases from 22 selected Twitter Web pages which were gained from the interviewees' responses. The good characteristics of translation are achieved since the clarity and naturalness of the TL are maintained despite several improper translations. This research is expected that

³² Ambhita Dhyaningrum, "An Analysis of Translation Technique and Translation Quality Sentences that Consist of Satire Expression in Novel Entitled *The 100-Year-Old Man Who Climbed Out Of The Window And Dissapeared*", (Prasasti: Journal of Linguistic. Vol., 1 (1), 2016)

³³ Muhammad Awaluddin Kamil, "AN ANALYSIS OF ENGLISH-INDONESIAN Translation Quality on Twitter Web Pages", (Indonesia University: Journal of English and Education 2014, 2(1), 27-38)

the translators, in relation to the characteristics of good translation, should create and choose natural and clear translation to achieve the goals to attain the real message of the text. This case study research has figured out the quality of the translation. This research is aimed at finding out its translation quality. Therefore, the present study draws several conclusions related to the research questions and the aims of the study. The use of translation procedures is aimed at preserving the meaning of SL to the TL. The good characteristics of the translation products are also achieved since the clarity and naturalness of the TL are maintained despite several improper translations. Nevertheless, in relation to the inappropriate translations as in "email" should also be considered. From the interview, besides gaining what Twitter Web pages that are frequently visited by the students, it is also found out that the interviewees' opinions towards the translation version of Twitter Web pages are positive and it is in line with what the analysis of procedures and theories proposed by the experts. In relation to the present study, a suggestion is proposed in relation to the characteristics of good translation that the translators should create and choose natural and clear translation to achieve the goals to attain the real message of the text.

From the result of previous related study above, it is conclude that the problem of the researcher investigated is still new. It had never yet been investigated. What the researcher going to find out is about translation quality of student. It's not book, movie or something else that similar to the description above. Because of that, the researcher interest to conduct about Students' Translation Quality.

CHAPTER III METHODOLOGY OF THE RESEARCH

3.1. Kind of the Research

In this research the researcher used descriptive quantitative method. Descriptive quantitative means one of research methodology that try to describe or interpret what it is available. ³⁴ Descriptive here only describe the result of student's translation quality. The researcher describes the data in written from describes quantitative data are usually collected through a Test. According to Gay and Airasian that descriptive research is a research which determines and describes the way things are, thus the researcher reported the result of the research just as it was found .³⁵ Related to this theory, this research was designed to find out the students' Translation Quality.

From the explanations above, in summary, the research used descriptive method and will be presented in quantitative way. In brief, the researcher will describe the phenomenon as naturally as possible based on the data that was found on the field, and present it in words or description from instead of numbers or measures. In order to keep the originality of the data, the researcher must not add or modified or make any interventions that possibly damage the naturalization of the data.

³⁴ Sanafiah. *Methodology penelitian descriptive*, (Pustaka jaya : 1982), P g. 34

³⁵ Gay, L. R & Airasian, *Educational Research: Competences for Analysis and Application (10th Edition).* (Upper Saddle River, DJ: Prentice Hall, 2000), p. 175

3.2. Subject of the Research

3.2.1. Population

The population is the entire of subject that can be taken as the object of the research. According to Gay, pupulation is the gorup in which the researcher would like the result of the study to be generalized.³⁶ So in this research the population is the entire of the students at sixth semester English Study Program of IAIN Curup. The considerations for choosing them because they were learning translation so that easier for them to translate abstract. The number of population is given in the table 7 below.

Table 7. Population.

NO	Class	Number Of Student
1	PBI 6 A	13
2	PBI 6 B	19
3	PBI 6 NR	6
	TOTAL	38

3.2.2. Sample

From the population stated above, the researcher selects the sample as the way to represent the population. According to Gay, sampling is the process of selecting a number of individuals for a study in such a way that the individuals represent the larger group from which

³⁶ Gay L. R, *Education Research: Competencies for Analysis and Aplication. Third Edition*, (Columbus: Merril Publishing, 1987), p. 130

they were selected.³⁷ The population of this research is less than 100 students, so the researcher used total sampling technique in this research. Sugiyono gives definition about total sampling that sample collecting technique which the number of samples is equal to the population.³⁸ In means that all students of sixth semester at English Education (PBI) Study Program as sample to translate anstracts.

3.3. Technique of Collecting Data

Data collection technique is used to collect data in accordance procedures for research in order to obtain the required data. According to Sugiyono, data collection technique is the most strategic step in the study, because the main goal of the research is collecting data.³⁹ In addition Gay defined the data that are the pieces of information you collect and use to examine your topic, hypotheses, or observations.⁴⁰ The data for the research will be collected by the following technique:

3.3.1. Test

The researcher gave a test to students to translate abstract from source language to the target language and became translation product that would be assessed. The number of abstract were 38 items.

³⁷ Ibid., p. 130

³⁸ Sugiyono, *Metode penelitian Pendidikan Pendekatan Kuantitatif, Kualitatif, dan R&D*, (Bandung: Alfabeta, 2013). p.190

⁹ Ibid., p.137

⁴⁰ Gay L.R., *Op.Cit.* p. 150

3.3.2. Table of assessing

In table of assessing, the researcher just wrote check ($\sqrt{}$) that balance in each subject wanted to assess. The researcher prepared a table of assessing about translation quality product. The Table was consists of some scale tables. It is aimed to know the students translation quality in academic writing. For keeping the **validation** of the data, the researcher used Rater on assessing Translation Quality. Criteria Rater in the aspect of accuracy and acceptability were: 1) mastering English and Indonesian well; have educational background of translation; 3) have knowledge and experience in the field of translation; and 4) willing to be a Rater and help contribute to this research. In this situation, the result of assessment was analyzed to agree on the result.

From theories that Nababan stated in Chapter II, The researcher was modified the Table of assessing being:

Student A1

NO English		Indonesian	Accuracy		Readability		Acceptability				
110	(SL)	(TL)	1	2	3	1	2	3	1	2	3
1											
2											
3											
4											

Which the indicators of Translation Quality in Term of Accuracy, Readability and Acceptability by Nababan (2012):

1. In term of Accuracy

Scale	Indicator	Summary
3	The meaning of the word, phrase, clause, and sentence from source language is accurately transferred to the Target Language.	Accurate
2	Most of the meaning of the word, phrase, clause, and sentence from source language is accurately transferred to the Target Language. However, there is a double meaning (ambiguous) or deleted some meaning, which disrupts the integrity of the message.	
1	The meaning of the word, phrase, clause, and sentence from source language is not accurately transferred to the Target Language.	Not Accurate

2. In term of Readability

Scale	Definition	Summary
3	Phrase, clause, word and sentence can be understood by the reader easily.	Read
2	Commonly, the translation can be understood by the reader, But there are certain parts that should be read more than once to understand the translation.	Less Read
1	Translation is difficult to understand by the reader.	Not Read

3. In term of Acceptability

Scale	Indicators	Summary
3	Translation fells natural, technical term used is familiar to the reader commonly; phrase, clause, word and sentence are used in accordance with the rules of	Acceptable

	Indonesian.	
2	Commonly, the translation has been fell natural, but there are some problems in using technical term or grammatical error.	Less Acceptable
1	Translation is not felt natural, technical term used is not familiar to the reader commonly; Phrase, clause, word and sentence are not used in accordance with the rules of Indonesian.	Unacceptable

3.4. Research Instruments

The instrument is an instrument used to collect the data or information required.⁴¹ The research instrument is an invaluable tool for researchers in collecting the data. So the instrument is measuring tool in the study. In this research the researcher used test as the instrument to know how student's translation quality is in this case the students is given abstact as the product.

A test, in simple terms, is a method of measuring a person ability, knowledge, or performance in a given domain.⁴² The researcher gave a test which is translating an abstract from source language to the target language. An abstract that given to student was the last update of Asian TEFL Journal. The student should be serious in translating these abstracts because it was not easy as seems. The test was became translation product that had assessed. Students are allowed to use every media that they need as long as the media has contact with Translation.

 ⁴¹ Nurul Zuriah, *Metodologi Penelitian Sosial dan Pendidikan*, Bandung: Alfhabeta, 1995, p. 126 ⁴² Douglas H. Brown *LANGUAGE ASSESMENT Principle and Language Classics* (NV). D

⁴² Douglas H. Brown, *LANGUAGE ASSESMENT Principle and Language Classroom*,(NY: Pearson Education, Inc.), p. 3

Why ASIAN TEFL Journal?

ASIAN TEFL Journal is indexed journal, is published monthly and presents information, theories, research, methods and materials related to language acquisition and language learning. An academic Second Language Acquisition Research Journal. The Asian TEFL Journal is one of the world's leading refereed and indexed journals for second language research. Hard to get publishing the scientific writing in ASIAN TEFL Journal because of the scientific writing inside was published for English journal as an international language. So, the grammar or word choice is must be right. Others, ASIAN TEFL Journal has the information which is mostly for what student needs as candidate teacher. So, this is why the researcher conducts ASIAN TEFL Journal as the instrument, besides of improving ability in translation, Student also get the information that they want.

3.5. Technique of Data Analysis

The data analysis used in this research was descriptive quantitative since the data are about quotations, statements, descriptions and explanations. It is used to give clearer description about the study and to find out the percentage of respondent on the questionnaire. The data will be analyzed in using percentage, and then described by words.

3.5.1. Assessing

In this part, the data from test have been analyzed and sorted by researcher and raters. The analysis of student's translation product used rating scale of translation quality in term of accuracy, acceptability and readability. The maximum score in this scale is 3 and the minimum score is 1 in each term. In scoring, the researcher counted the number of student's translation quality based on the translation product score. The researcher decided the final result of assessing student's translation quality in rating scale by considering rater's assessment.

3.5.2. Tabulating in percentages

After researcher got the score by assessing student's translation product, the next step was tabulating in percentages. In this part, the researcher used the formula to percentage each term of translation quality which accuracy, acceptability, and readability. The data from assessing changed to percentages form. The formulas were describe as follows:

1) The formula of tabulating in percentages in term of Accuracy.

$$X_1 = \frac{(fA_1 \ge 1) + (fA_2 \ge 2) + (fA_3 \ge 3)}{M = S} \ge 100$$

Where :

X_1	: Percentage in term of Accuracy
f 1	: Frequency of Accuracy in scale 1
f_2	: Frequency of Accuracy in scale 2
f_{3}	: Frequency of Accuracy in scale 3
Max S	core : total of frequencies x maximum scale

2) The formula of tabulating in percentages in term of **Readability**.

$$X_2 = \frac{(fR_1 \ge 1) + (fR_2 \ge 2) + (fR_3 \ge 3)}{M - S} \ge 100$$

Where :

X_2	: Percentage in term of Readability						
f 1	: Frequency of Readability in scale 1						
f ₂	: Frequency of Readability in scale 2						
f ₃	: Frequency of Readability in scale 3						
Max S	core : total of frequencies x maximum scale						

The formula of tabulating in percentages in term of Acceptability.

$$X_3 = \frac{(fA_1 \times 1) + (fA_2 \times 2) + (fA_3 \times 3)}{M S} \times 100$$

Where :

- X_3 : Percentage in term of Acceptability
- f_{1} : Frequency of Acceptability in scale 1
- f_2 : Frequency of Acceptability in scale 2
- f_{3} : Frequency of Acceptability in scale 3

Max Score : total of frequencies x maximum scale

The next step is tabulating the data above into overall result from all students which are 38 students by using this formula.

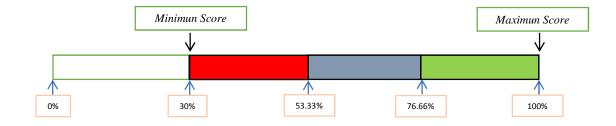
$$P = \frac{F}{M s_1} \times 100\%$$

Where:

Р	: Percentage		
F	: Total score		
Max Score	: Maximum score		

3.5.3. Grading

Basically, giving a score on the quality of student translation can be done from Nababan's theory itself. If we look again at the linkert scale of Nababan's theory, we can calculate it in 3 levels even in percentage. If scale 1 gives 30%, that is the minimum score, Otherwise, the maximum score is 100%. So, we can divide 3 different levels from 30% to 100%. This can be seen in the diagram as follows.



The diagram above shows that how is percentages become a grade to the students' score. It means student which gets 30% - 53.32% score were in low quality of translation. Student which gets score of 53.33 - 76.66% were in medium quality. Student which gets score 76.67% above were high quality in translation.

CHAPTER IV

FINDING AND DISCUSSION

4.1. Finding

In this part, the researcher presented all the data that was found and analyzed. Since there were three research questions used in this research, there would be three parts of data presentation for each one. First, the Accuracy, next was Readability and last was acceptability of Translation qualities. There were 38 students that has been taken the data by the researcher indeed. But in field, the researcher only get 33 students because of some reason, one of them is because they were in KPM.

4.1.1. Translation Quality In term of Accuracy

The accuracy of translation results In translating Abstract, accuracy is a term of translation quality assessment which refers to the extent to which a translation matches toward its original. It is without addition or reduction from source language to target language. It is usually refers to preservation of the information content of SL in TL. It could be said that in translating a text, the translator should also concern to the familiar language pattern which is usually used by the target readers.

There are two raters in scoring translation quality in accuracy term. The raters are allowed to give comment for each assessment (if needed). The

accuracy of the translation technique from the scientific articles was measured by two raters who were experts in translation field and has enough experience in translating text. As explained in previous chapter (in chapter 3), a questionnaire was given to all raters and then they gave a score for each data. They gave score based on the description given by the researcher. In this term, the researcher has tabulating the data into percentage. It used the formula as below.

The formula of tabulating in percentages in term of Accuracy.

$$X_1 = \frac{(fA_1 \ge 1) + (fA_2 \ge 2) + (fA_3 \ge 3)}{M - S} \ge 100$$

Where :

 X_1 : Percentage in term of Accuracy f_1 : Frequency of Accuracy in scale 1 f_2 : Frequency of Accuracy in scale 2 f_3 : Frequency of Accuracy in scale 3Max Score: total of frequencies x maximum scale

 Table 8. Data of 33 students translation Quality in term of Accuracy.

NO	Student	Max Score (total of frequencies x maximum scale)	f 1 (Frequency of Accuracy in scale 1)	f 2 (Frequency of Accuracy in scale 2)	f 3 (Frequency of Accuracy in scale 3)	Percentage ((f _1 x 1) + (f _2 x 2) + (f _3 x 3))/ (M S) x 100)
1	A1	30	2	5	3	70.00
2	A2	27	3	1	5	74.07
3	A3	27	4	2	3	62.96
4	A4	39	5	4	4	64.10

5	A5	27	1	3	5	81.48
6	A6	33	2	4	5	75.75
7	A7	33	9	1	1	42.42
8	A8	30	0	2	8	93.33
9	A9	24	6	1	1	45.83
10	A10	21	2	2	3	85.71
11	A11	24	0	4	4	83.33
12	A12	21	1	1	5	85.71
13	A13	30	0	1	9	96.66
14	A14	27	0	3	6	88.88
15	A15	30	1	5	4	76.66
16	A16	30	1	4	5	80.00
17	A17	27	0	3	6	88.88
18	A18	30	1	4	5	80.00
19	A19	36	0	3	9	91.66
20	A20	33	0	4	7	87.87
21	A21	18	0	1	5	94.44
22	A22	24	0	5	3	79.16
23	A23	24	0	2	6	91.66
24	A24	24	0	1	7	95.83
25	A25	24	0	5	3	79.16
26	A26	33	1	4	6	81.81
27	A27	18	0	3	3	83.33
28	A28	24	0	3	5	87.50
29	A29	18	0	3	3	83.33
30	A30	33	2	2	7	81.81
31	A31	39	2	5	6	76.92
32	A32	39	0	4	9	89.74
33	A33	39	0	4	9	89.74
Tota	1	936	43	99	170	80.23

Based on the table 8, there are 33 students whose translating an abstract and they have been given score. Mostly of student were getting high score which mean high quality because of the percentages was 76.67% above. As the data above, there are 25 students were getting high score. The highest score were 96.66% which is almost perfect. Only 6 student that is less accurate. These 6 students get score between of 53.33% to 76.66% which mean most of the meaning of the word, phrase, clause and sentence from source language to target language is accurately transferred even there is an ambiguous or deleted some meaning. And also, there are 2 students whose get low scores which are getting score between of 30% to 53.32%. It's probably okay, considering that the calculations made by researchers were done overall, and also there must be some student can't doing translation well because of it's not their expertise. But, the overall students get score 80.23% which mean their product were accurately transferred from source language to the target language.

4.1.2. Translation Quality In term of Readability

Readability covers about average sentence length, number of new words and grammatical complexities of the language used. There are some factors of low readability which makes the text difficult to be understood by the reader, they include such as the use of foreign and regional words, the use of ambiguous words and sentences, the use of foreign language or use of incomplete sentence, punctuation, grammatical aspect, sentence construction etc.

There are two raters in assessing the readability term. The raters are also same person with raters in assessing accuracy and readability aspect. The raters are allowed to give any comment for each assessment. For determining the readability of the translation, the researcher counted the mean of the score given by the raters. In this term, the researcher has tabulating the data into percentage. It used the formula as below.

The formula of tabulating in percentages in term of Readability.

$$X_2 = \frac{(fR_1 \ge 1) + (fR_2 \ge 2) + (fR_3 \ge 3)}{M - S} \ge 100$$

Where :

 X_2 : Percentage in term of Readability

 f_1 : Frequency of Readability in scale 1

 f_2 : Frequency of Readability in scale 2

 f_{3} : Frequency of Readability in scale 3

Max Score : total of frequencies x maximum scale

And as the result, the data was found was shown in table 12.

Table 9. Data of 33 students translation Quality in term of Readability.

NO	Student	Max Score (total of frequencies x maximum scale)	f 1 (Frequency of Readability in scale 1)	f 2 (Frequency of Readability in scale 2)	fR ₃ (Frequency of Readability in scale 3)	Percentage ((f _1 x 1) + (f _2 x 2) + (f _3 x 3))/ (M S) x 100) (%)
1	A1	30	1	6	3	73.33
2	A2	27	3	1	5	74.04
3	A3	27	1	6	2	70.37
4	A4	39	3	6	4	69.23
5	A5	27	2	5	2	66.66
6	A6	33	2	4	5	75.75
7	A7	33	8	2	1	45.45
8	A8	30	0	2	8	93.33

9	A9	24	3	4	1	58.33
10	A10	21	2	3	2	66.66
11	A11	24	0	4	4	83.33
12	A12	21	0	1	6	95.23
13	A13	30	1	1	8	90.00
14	A14	27	0	3	6	88.88
15	A15	30	1	5	4	76.66
16	A16	30	1	4	5	80.00
17	A17	27	0	3	6	88.88
18	A18	30	0	5	5	83.33
19	A19	36	0	3	9	91.66
20	A20	33	0	4	7	87.87
21	A21	18	0	1	5	94.44
22	A22	24	0	5	3	79.19
23	A23	24	0	2	6	91.66
24	A24	24	0	1	7	95.83
25	A25	24	0	5	3	79.16
26	A26	33	0	5	6	84.84
27	A27	18	0	3	3	83.33
28	A28	24	0	2	6	91.66
29	A29	18	0	3	3	83.33
30	A30	33	2	2	7	81.81
31	A31	39	2	4	7	79.48
32	A32	39	0	4	9	89.74
33	A33	39	0	4	9	89.74
Total		936	32	113	167	81.08

Based on the table above, mostly of student were getting high score which mean high quality because of the percentages was 76.67% above. As the data above, there are 23 students were getting high score. The highest score were 95.83% which not as high as accuracy aspect, but in medium quality were more than its aspect. There are 9 students that is less accurate. These 6 students get score between of 53.33% to 76.66% which mean commonly, the translation can be understood by the reader, but there are certain parts that should be read more than once to understand translation. And also, only 1 student whose get low scores which are getting score between of 30% to 53.32%. And, the overall result of students' translation quality in term of Readability was 81.08% which mean their product were easy to understand by the reader.

4.1.3. Translation Quality In term of Acceptability

The acceptability of translation results in translating Abstract. In acceptability, it deals with the language naturalness of the translation which is compatible with the target language. A translation which is thought as acceptable should fulfill the requirement of "reading as an original" written in target language rather than that of "reading as the original". A translation is acceptable when the readers feel like reading an original text which is written in target language. It means that the target text sounds natural.

There are two raters which same with the raters in assessing accuracy term. The raters are allowed to give any comment for each assessment. For determining the acceptability of the translation, the researcher counted the mean of the score given by the raters. In this term, the researcher has tabulating the data into percentage. It used the formula as below. The formula of tabulating in percentages in term of Acceptability.

$$X_3 = \frac{(fA_1 \times 1) + (fA_2 \times 2) + (fA_3 \times 3)}{M S} \times 100$$

Where :

- X_3 : Percentage in term of Acceptability
- f_{1} : Frequency of Acceptability in scale 1
- f_2 : Frequency of Acceptability in scale 2
- f_{3} : Frequency of Acceptability in scale 3
- *Max Score* : total of frequencies x maximum scale

And as the result, the data was found was shown in table 13.

NO	Student	Max Score (total of frequencies x maximum scale)	f 1 (Frequency of Acceptability in scale 1)	f 2 (Frequency of Acceptability in scale 2)	f 3 (Frequency of Acceptability in scale 3)	Percentage ((f _1 x 1) + (f _2 x 2) + (f _3 x 3))/ (M S) x 100) (%)
1	A1	30	1	6	3	73.33
2	A2	27	3	1	5	74.07
3	A3	27	1	6	2	70.37
4	A4	39	3	6	4	69.23
5	A5	27	2	5	2	66.66
6	A6	33	2	4	5	75.75
7	A7	33	8	2	1	45.45
8	A8	30	0	2	8	93.33
9	A9	24	3	4	1	58.33
10	A10	21	2	3	2	66.66
11	A11	24	0	4	4	83.33
12	A12	21	0	1	6	95.23

A20 A21 A22 A23 A24 A25 A26 A27 A28	36 33 18 24 24 24 24 33 18 24 18 24 18	0 0 0 0 0 0 0 0 0 0 0 0 0 0	3 4 1 5 2 5 5 5 3 2 3	5 9 7 5 3 6 6 3 6 3 6 3 6 3 6 3 6 3 6 3	76.66 91.66 87.87 94.44 79.16 91.66 91.66 83.83 91.66 83.33
A20 A21 A22 A23 A24 A25 A26	33 18 24 24 24 24 24 33	0 0 0 0 0 0 0 0	3 4 1 5 2 2 5 5 5 5	9 7 5 3 6 6 3 6 3 6	91.66 87.87 94.44 79.16 91.66 91.66 79.16 84.84
A20 A21 A22 A23 A24 A25	33 18 24 24 24 24 24 24 24	0 0 0 0 0 0 0	3 4 1 5 2 2 2 5	9 7 5 3 6 6 3	91.66 87.87 94.44 79.16 91.66 91.66 79.16
A20 A21 A22 A23 A24	33 18 24 24 24 24	0 0 0 0 0	3 4 1 5 2 2	9 7 5 3 6 6	91.66 87.87 94.44 79.16 91.66 91.66
A20 A21 A22 A23	33 18 24 24	0 0 0 0	3 4 1 5 2	9 7 5 3 6	91.66 87.87 94.44 79.16 91.66
A20 A21 A22	33 18 24	0 0 0	3 4 1 5	9 7 5 3	91.66 87.87 94.44 79.16
A20 A21	33 18	0 0	3 4 1	9 7 5	91.66 87.87 94.44
420	33	0	3 4	9 7	91.66 87.87
			3	9	91.66
A19	36	0			
			5	5	76.66
	30	0	5		
					88.88
	30	1	4	5	70.00
					76.66
		1	3	6	88.88
4 4 4	15 16 17 18	14 27 15 30 16 30 17 27 18 30	15 30 1 16 30 1 17 27 0	15 30 1 5 16 30 1 4	15 30 1 5 4 16 30 1 4 5

Based on the table above, mostly of student were getting high score which mean high quality because of the percentages was 76.67% above. As the data above, there are 21 students were getting high score. The highest score were 95.23% which not as high as others aspect, but in medium quality were more than its aspect. There are 11 students that is less accurate. These 6 students get score between of 53.33% to 76.66% which mean the translation fells natural commonly, but there are some problems in using technical term end grammatical error. And also, only 1 student whose get low scores which are getting score between of 30% to 53.32%. And, the overall result of students' translation quality in term of Readability was 81.08% which mean their product were sounds Natural.

4.2. Discussion

Based on Findings above, it was explained how is students' translation quality in term of Accuracy, Readability and Acceptability. Although there are some students who's getting low score, but overall the students' translation quality were high. For further understanding, it can be explained below.

4.2.1. Students' translation Quality in term of Accuracy

This data in the table below shows the result to answer Research Questions which are how students' Translation Quality in term of Accuracy.

NO	Scale	Summary	Number Of Students	
1	3	High Quality of Translation (Accurate)	25	Students' Tranlation Quality in term of Accuracy
2	2	Medium Quality of Translation (Less Accurate)	6	25 Students 6 Students
3	1	Low Quality of Translation (Inacurate)	2	2 Students

Table 11. Data result of students' Translation Quality in term of Accuracy.

As the data shown above, the researcher can conclude that mostly

students in translating an abstract were highly accurate. There are 2 persons

whose get low quality. It makes conclusion that 6th semester students in IAIN Curup were accurately transfer the meaning of an abstract from Source Language to Target Language.

4.2.2. Students' translation Quality in term of Readability

This data in the table below shows the result to answer Research Questions which are how students' Translation Quality in term of Readability.

Table 12. Data result of students' Translation Quality in term of

NO	Scale	Summary	Number Of Students	Students' Tra	nlation
1	3	High Quality of Translation (Readable)	23	Quality in to Readabil	erm of
2	2	Medium Quality of Translation (Less Readable)	9		23 Students9 Students
3	1	Low Quality of Translation (Unreadable)	1		1 Student

Readability.

The Table 12 above shows the result of students were translating an abstract, the result shows that their product were easy to understand by the reader. Although, there is someone who's getting low score, but overall, the researcher can conclude that their products were readable.

4.2.3. Students' translation Quality in term of Acceptability

This data in the table below shows the result to answer Research Questions which are how students' Translation Quality in term of Acceptability.

Table 13. Data result of students' Translation Quality in term of Acceptability.

NO	Scale	Summary	Number Of Students		
1	3	High Quality of Translation (Acceptable)	21	Students' Tra Quality in to Acceptab	erm of
2	2	Medium Quality of Translation (Less Acceptable)	11		21 Students11 Students
3	1	Low Quality of Translation (Unacceptable)	1		■ 1 Student

Acceptability is an aspect where the translation product sounds natural when read. The rater and also the researcher were investigating the acceptability term of students' translation product and found that is their products were acceptable as the table shown above.

CHAPTER V

CONCLUSIONS AND SUGGESTIONS

In this chapter, the researcher concluded the results of the research by answering the research questions and then giving some points of suggestion for the parties involved.

5.1. Conclusions

Based on finding and discussion in the previous chapter, the researcher finally concluded that:

- According to the analysis in term of accuracy, it can be concluded that Students were in high quality translation as overall result was 80.23%, student that their translation product accurate were 25 persons. 6 students were less accurate and 2 students were inaccurate.
- Based on to the analysis of the readability aspect, it can be concluded that 23 students were readable, 9 students were less readable while the students that were categorized as unreadable were 1 student.
- Based on to the analysis of the acceptability aspect, it can be concluded that
 21 students were acceptable, 11 students were less acceptable while the student that were categorized as unacceptable data were 1 students.

The translation quality in translating an abstract from ASIAN TEFL Journal that was done by students of English Education Study Program in IAIN Curup academic year 2017/2018 is relatively fair due to lots of lack and minus in each aspect. The translation quality cannot be said a good or bad translation because that result is between those level. Some of the students done the translation works with good but not excellent score, while the rest done the translation with fair result, neither good nor bad. Although the percentages of students that achieve the accurate translation are lower than the other aspect, but the readability and acceptability aspect are good.

5.2. Suggestions

Based on the conclusions above, there are several suggestions concerning the research findings as follow:

- 1. For the Student. The students of English Education study program are suggested to learn more about Translation theory and do more practice in translation.
- Respectfully to the lecturer of Translation subject and curriculum supervisor. It is recommended to revise the syllabus and arrange to give more in-depth understanding when delivering the knowledge about Translation although it is just two-semester subject.
- For further researcher. It is recommended to conduct extended research concluding the methods and technique of translation because it is related to the result of quality translation that cannot be done in this research due of same difficulties.

REFERENCES

- Bell, Roger T. *Translation and Translating : Theory and Practice*, (Longman: London and Newyork, 1933)
- Brown, Douglas H. LANGUAGE ASSESMENT Principle and Language Classroom,(NY: Pearson Education, Inc.)
- Butin, Dan W. The Education Dissertation, (California : Corwin, 2010)
- Cutting, Joan. *Pragmatics and Discourse:* A Course book for Students. (London and New York: Routledge; Taylor & Francis Group, 2002)
- Dehbandi, Zahra. The Difference in Translation Quality of Undergraduate Translation Students and Experienced Translators in Narrative Text, (Journal of Language Sciences & Linguistics. 2013)
- Dhyaningrum, Ambhita. "An Analysis of Translation Technique and Translation Quality Sentences that Consist of Satire Expression in Novel Entitled *The 100-Year-Old Man Who Climbed Out Of The Window And Dissapeared*", (Prasasti: Journal of Linguistic, 2016)
- Eugene & Charles, The Theory and Practice of Translation. (Netherlands: Leiden, 1982)
- Gay L. R, Education Research: Competencies for Analysis and Aplication. Third Edition, (Columbus: Merril Publishing, 1987)
- Gay, L. R & Airasian, *Educational Research: Competences for Analysis and Application* (10th Edition).(Upper Saddle River, DJ: Prentice Hall, 2000)

- Gilbert, Susan *.How to Write an Abstract* on Science Digest Journal, (Published on May 1985, Publication Manual of the American Psychological Association)
- House, J., Translation quality assessment: a model revisited, (Tubingen: Narr. 1997).
- Kamil, Muhammad Awaluddin. "AN ANALYSIS OF ENGLISH-INDONESIAN Translation Quality on Twitter Web Pages", (Indonesia University: Journal of English and Education 2014)
- Kilborn, Judith. Writing Abstracts, (LEO: Literacy Education Online. St. Cloud State University, St. Cloud: Minnesota, 1998). [Online] Available: http://leo.stcloudstate.edu/bizwrite/abstracts.htm
- Koopman, Philip. *How to Write an Abstract*. (Carnegie Mellon University, 1997). [Online] Available: <u>http://www.ece.cmu.edu/_koopman/essays/abstract.html</u>
- Melis, Martinez N & Hurtado Albir. A. Assessment in Translation Studies: Research Needs.
- Munday, Jeremy. *Introducing Translation Studies:* Theories and Applications. (London : Routledge, Taylor and Francis Group, 2000)
- Nababan, dkk. Pengembangan Model Penelitian Kualitas Terjemahan, 2012.
- Nerudova, L., *Quality of translation: approaches and a field survey*, (Thesis. Czech Republic: Masaryk University : 2012)
- Newmark, Peter. A text book of translatio, (Longman, London: 1998)
- Nida, E. A. *Language and structure and translation*. (California: Stanford University Press : 1975)

Oxford Advanced Learner's Dictionary 7th edition, (New York: Oxford University Press, 2005)

Rochayah, Machali. Pedoman Bagi Penerjemah. (Jakarta: PT Grasindo. 2000)

Sanafiah. Methodology penelitian descriptive, (Pustaka jaya : 1982)

- Sugiyono, Metode penelitian Pendidikan Pendekatan Kuantitatif, Kualitatif, dan R&D, (Bandung: Alfabeta, 2013)
- Webster, Websters Desk Dictionary of the English Language, (New York: Random House, Inc., 1983)
- Williamson, Owen D. *How to Write a Better Abstract*. (Sydney: Spine Society of Australia, 2007)

Zuriah, Nurul. Metodologi Penelitian Sosial dan Pendidikan, Bandung: Alfhabeta, 1995.

P P E N D I X



KEMENTERIAN AGAMA SEKOLAH TINGGI AGAMA ISLAM NEGERI (STAIN CURUP)

Jln. Dr. AK. Gani Kotak Pos 108 Tlp. 0732 21010 - 21759 Fax 21010 Curup 3919 Email:staincurup@telkom.net KEPUTUSAN KETUA SEKOLAH TINGGI AGAMA ISLAM NEGERI (STAIN) CURUP Nomor : 186 /Sil.02//PP.00.9/61 / 2017 Tentang PENUNJUKAN PEMBIMBING I DAN 2 DALAM PENULISAN SKRIPSI SEKOLAH TINGGI AGAMA ISLAM NEGERI (STAIN) CURUP Bahwa untuk kelancaran penulisan skripsi mahasiswa, perlu ditunjuk dosen Pembimbing I dan II yang bertanggung jawab dalam penyelesaian penulisan yang dimaksud ; Bahwa saudara yang namanya tercantum dalam Surat Keputusan ini dipandang cakap dan mampu serta memenuhi syarat untuk diserahi tugas sebagai pembimbing I dan II ; Keputusan Menteri Pendidikan Nasional RI Nomor 184/U/2001 tentang Pedoman Pengawasan Pengendalian dan Pembinaan Program Diploma, Sarjana dan Pascasarjana di Perguruan Tingei Menimbang : a. ь. Mengingat : 1 Perguruan Tinggi; Keputusan Menteri Agama RJ Nomor 406 Tahun 2000 tentang Pembukaan Jurusan / Keputusan Menteri Agama RI Nomor 406 Tahun 2000 tentang Pembukaan Jurusan / Program Studi Baru Pada Perguruan Tinggi di Lingkungan Departemen Agama RI ; Keputusan Menteri Agama RI Nomor I Tahun 2001 tentang Kedudukan, Tugas, Fungsi, Kewenangan, Satuan Organisasi, dan Tata Kerja Kementerian Agama RI ; Undang-Undang Nomor 20 tahun 2003 tentang Sistem Pendidikan Nasional ; Keputusan Menteri Agama RI Nomor 175 Tahun 2008 tentang STATUTA STAIN Curup ; Surat Keputusan Menteri Agama RI Nomor B. 11/3/08207/2016 tentang Pengangkatan Ketua STAIN Curup Periode 2016 - 2020 ; 2. 3. 5. MEMUTUSKAN: Menetapkan Saudara : Pertama : 1. Leffi Noviyenti, M.Pd 19761106 200312 2 004 2. Eka Apriani, M.Pd 19900403 201503 2 005 Dosen Sekolah Tinggi Agama Islam Negeri (STAIN) Curup masing-masing sebagai Pembimbing I dan II dalam penulisan skripsi mahasiswa : NAMA : Hafizh Ramadhani Yunas NIM : 13552003 : An Analysis of Students' Translation Quality in Academic Writing (A Descriptive Study in Sixth Semester Academic Year 2016/2017 at STAIN Curup) JUDUL SKRIPSI Proses bimbingan dilakukan sebanyak 8 kali pembimbing I dan 8 kali pembimbing : Kedua II dibuktikan dengan kartu bimbingan skripsi ; Pembimbing I bertugas membimbing dan mengarahkan hal-hal yang berkaitan dengan substansi dan konten skripsi. Untuk pembimbing II bertugas dan mengarahkan dalam Ketiga : penggunaan bahasa dan metodologi penulisan ; Kepada masing-masing pembimbing diberi honorarium sesuai dengan peraturan yang Keempat : berlaku; Surat Keputusan ini disampaikan kepada yang bersangkutan untuk diketahui dan Kelima : dilaksanakan sebagaimana mestinya; Keputusan ini berlaku sejak ditetapkan dan berakhir setelah skripsi tersebut dinyatakan sah 1 oleh STAIN Curup atau masa bimbingan telah mencapai I tahun sejak SK ini ditetapkan ; Apabila terdapat kekeliruan dalam surat keputusan ini, akan diperbaiki sebagaimana Keenam Ketujuh 3 mestinya sesuai peraturan yang berlaku ;



- Tembusan :
 - Pembimbing I dan II;
 Bendahara STAIN Curup;
 - Kasubbag AK; Kepala Perpustakaan STAIN;
 - 4
 - Mahasiswa yang bersangkutan; 5

STATEMENT

I, the undersigned, Mashita Ariani S.Pd.I.,M.Pd. Would like to certify that was willing to become Rater and validated the data in a thesis entitled "*An analysis of students' quality in translating abstract of scientific writing*" and subsequently called Rater 1.

> Curup, December 2018 Rater 1,

Mogton

Mashita Ariani S.Pd.I., M.Pd.;

STATEMENT

I, the undersigned,

Name : Henny Septia Utami, M.Pd

NIK : 17102010

Would like to certify that was willing to become Rater and validated the data in a thesis entitled "*An analysis of students' quality in translating abstract of scientific writing*" and subsequently called Rater 2.

Curup, December 2018

Rater 2

w

Henny Septia Utami, M.Pd NIK. 17102010



KARTU KONSULTASI PEMBIMBING SKRIPSI NAMA	:	Pembinding I. Letter Manuar Internet Manuar II. Letter New Manuar II. NIP. 1976 U 86 2008 12 2004 NIP. 19900 403 20 03 2005
KARTU KONSULTASI PEMBINBING SKRIPSI NAMA Hafizh Ramodhani (war NIM 1857,2803 JUNUSAN PRODI 16457 AL ALGAR KHARE TAGAIS JUNUSAN PRODI 1645 AD ALGAR KHARE TAGAIS FEMBINBING 1 645 ADVIJYENK M. PAL	:	 Dianjurkan kepada mahasiswa yang menulis skrippi untuk herkonsultasi sebanyak mungkin dengan pembimbing 1 minimal 2 (dus) kali, dan konsultasi pembimbing 2 minimal 5 (lima) kali dibuktikan dengan kolom yang di sediakan; Agar ada waktu cukup untuk perbaikan akripsi sebelum diujikan di huraphan agar konsultasi terakhir dengan pembimbing di lakukan prima tentua sebelum ujaan akripsi

	1							and the second	
	Paraf Mahasiswa							1	
	Paraf Paraf Pembimbing II Mahasiswa	S	Å	S	J.	No	J-		L
	Hal-hal yang Dibicarakan	Chapper I, II. III	Chapter I, I, II	Chapter I, II, II	Acc chapper I. I. II.	Chapter JU, J	Cleapter IV, V	Chapter N. V.	ACC Chapter N. J.
х .	No. TANGCAL	I.		ri 1	4	<u>ب</u> ر	ę.		. 8
									Sec. 1
						1		1	
	Paraf Mahasiswa								
	Paraf Paraf Pembimbing I Mahasiswa								
	Hal-hal yang Dibicarakan Paraf Paraf Pembimbing I Mabasiswa	Chapter I, II, II	Acc Chapter I, II, II	Clarther II	Chapter 1)	Chapter IJ	Chapter V	Acc All clupter	
		Chapter I, II, II		Clarter IT	Chapter 1J	her	Chapter V	HI III	

BIOGRAPHY



Hafizh Ramadahni Yunas was born in Tik Kuto, on February 02nd 1996. He is the second son of Mr. Nasril Yani and Mrs. Yusra Weni. He has one brother, his name is Sapta Hadi Yunas and one sister, Aisya Astri Yunas. His first studied in elementary school at SD 10 Rimbo Pengadang,

Lebong. Then he continued his study at SMP N 01 Bermani Ulu Raya in 2007 to 2010. After that, He became a student of vocational school at SMAN 1 Curup Utara in 2010 to 2013. For the next education program, he decided entering State College for Islmaic Studies (IAIN) Curup and selected English Tadris Study Program as his faculty and he was graduated in 2019. While he was studying in this faculty, he did a close skill organization of translation of movies as a translator member of "Heisenberg-Lab".